













specification guide:

- a. mounting
- b. connectivity
- c. wire management



option one:

- -in-surface, flush bezel
- -dampened motion, fully retractable lids
- -black finish (custom opts. available).

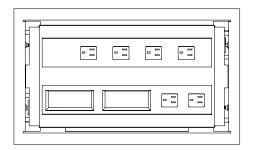


option two:

- -under-mounted
- -grain-matched lid(s)

specification guide:

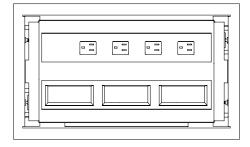
- a. mounting
- b. connectivity
- c. wire management



option one:

dekko oasis mini: power and data

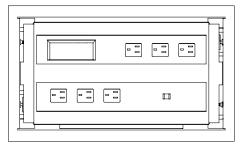
- -6 recepticles
- -2 telecom plate knockouts



option two:

dekko oasis mini: power and data

- -4 recepticles
- -3 telecom plate knockouts



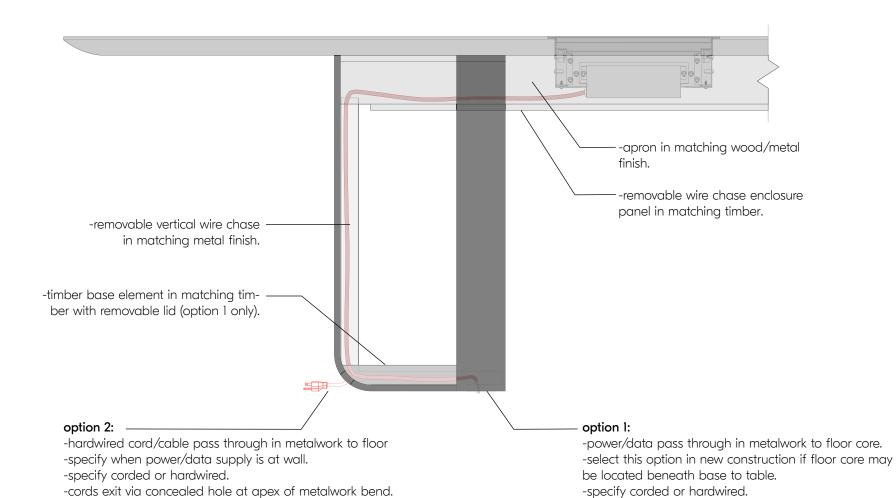
option three:

dekko oasis mini: power, data, usb

- -6 recepticles
- -dual charging usb
- -1 telecom plate knockout

specification guide:

- a. mounting
- b. connectivity
- c. wire management



-connectrac or equivalent recommended for on-floor cord management.

This document presents standard connectivity and wire management configurations for Piedmont Collection boardroom and meeting tables. Non-standard options can be tailored to meet particular project needs. Please contact Skram Design Department to discuss.